

# Warewashing Hood Type, Manual with Drain Pump & Detergent Dispenser-80r/h



#### Warewashing

Hood Type, Manual with Drain Pump & Detergent Dispenser-80r/h

CK2555

Hood type dishwasher, with single skin hood, built-in detergent dispenser, rinse aid dispenser and drain pump,

# **Short Form Specification**

#### Item No.

304 Stainless steel construction to include single skin hood, external, front and side panels, wash tank, tank filter plus wash and rinse arms. Uses 2 liters of clean water per final rinse cycle. 84°C rinse temperature and pressure guaranteed by built in atmospheric boiler and built in rinse booster pump. Washing performance is guaranteed by a powerful 0.8 kW wash pump and upper and lower stainless steel revolving washing spray arms. The unit shall include drain pump, detergent and rinse aid dispenser pumps and is equipped with flexible fill hoses. Convertible from straight to corner operation and delivered on height-adjustable feet.

#### **Main Features**

- ETL-Sanitation approved (ANSI/NSF 3 sanitation standard) and DIN 10512 compliant.
- Requires only 2 liters of water per washing cycle thus ensuring low energy, water, detergent and rinse aid consumption.
- Built-in atmospheric boiler sized to raise incoming water to a minimum of 84 °C for sanitizing rinse. No external booster is required. Constant temperature of 84 °C throughout the rinsing cycle regardless of the network's water pressure.
- Unique temperature interlock guarantees required temperatures in both the wash and final rinse.
- Maximum capacity per hour of 80 racks or 1.440 dishes (High productivity mode) easy to switch to 63 racks or 1.134 dishes (ETL-Sanitation mode) by pressing a button.
- 45/84/150 seconds cycles (High productivity mode); 57/84/150 seconds cycles (ETL-Sanitation mode).
- Incorporated Soft Start feature to offer additional protection to more delicate items.
- Slanted wash arms to avoid detergent-filled wash water dropping on clean dishes after the rinsing phase, thus guaranteeing ideal washing results.
- Cycle may be interrupted at any time by lifting the hood.
- Automatic self-cleaning cycle and self-draining vertical wash pump and boiler to avoid bacteria proliferation.
- State-of-the-art electronic controls with built-in programming, self-diagnostics for serviceability and automatic interior self-cleaning cycle.
- Built-in rinse aid and detergent dispenser with automatic initial and continuous cycle loading for perfect result while minimizing service and maintenance needs.
- Boiler power setting from control panel to facilitate technician's operation when reducing total installed power, thus avoiding the need of machine opening.
- Three phase electrical connection, convertible to single phase on-site.
- IP25 protection against water jet, solid objects and small animals (larger than 6 mm).
- WRAS approved product.

# Construction

- Heavy duty Stainless steel construction. Internal cavity as well as exterior panels are in 304 series Stainless steel.
- Pressed tank in front position to facilitate cleaning.
- Single skin hood supported by 3 springs to ensure smooth movement and guarantee operator safety.
- Specially designed Stainless steel wash/rinse arms and nozzles provide superior cleaning action.
- Revolving interchangeable Stainless steel wash/rinse arms above and below the rack, screw out for simple clean up.
- Pre-arranged for on-site HACCP implementation and Energy Management device.
- Element protection from dry fire and low water.
- Unit to include drain, detergent and rinse aid dispenser pumps

APPROVAL:



# Warewashing Hood Type, Manual with Drain Pump & Detergent Dispenser-80r/h

# **Included Accessories**

•	1 of YELLOW CUTLERY CONTAINER	PNC 864242
•	1 of BASKET FOR 18 DINNER PLATES 240MM- YFLLOW	PNC 867002
	TELEOW	

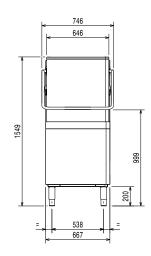
• 1 of BASKET FOR 48 SMALL CUPS/24 CUPS- PNC 867007 BLUE

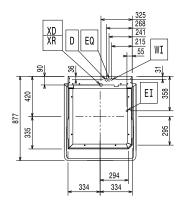
BLUE				
Optional Accessories				
KIT 8 PLASTIC BOXES FOR CUTLERY-YELLOW	PNC 780068 🖵			
• 12 L EXTERNAL MANUAL WATER SOFTENER	PNC 860412 🖵			
8 L EXTERNAL AUTOMATIC WATER SOFTENER	PNC 860413 🖵			
<ul> <li>20 L EXTERNAL MANUAL WATER SOFTENER</li> </ul>	PNC 860430 🖵			
<ul> <li>HACCP PRINTER KIT FOR UC, HT AND POTW</li> </ul>	PNC 864002 🖵			
HACCP KIT WITH CABLE SINGLE SKIN HOOD T	PNC 864006 □			
<ul> <li>STAINLESS STEEL INLET HOSE KIT</li> </ul>	PNC 864016 🖵			
<ul> <li>FILTER FOR PARTIAL DEMINERALIZATION</li> </ul>	PNC 864017 🖵			
KIT TO MEASURE TOTAL/PART.WATER HARDNESS	PNC 864050 □			
<ul> <li>YELLOW CUTLERY CONTAINER</li> </ul>	PNC 864242 🖵			
<ul> <li>ADVANCED FILTERING SYSTEM KIT HOOD T.</li> </ul>	PNC 864329 🖵			
<ul> <li>FILTER FOR TOTAL DEMINERALIZATION</li> </ul>	PNC 864367 □			
FRONTAL CONTROL PANEL FOR SINGLE SKIN HT	PNC 864374 □			
REVERSE OSMOSIS-SINGLE TANK ATMOSPH. DW	PNC 864388 □			
<ul> <li>DELIMING DEVICE KIT FOR HOOD TYPE</li> </ul>	PNC 864526 🖵			
KIT 4 PLASTIC BOXES FOR CUTLERY-YELLOW	PNC 865574 🖵			
<ul> <li>BASKET FOR 6 TRAYS 530X370MM-RED</li> </ul>	PNC 866743 🖵			
• BASKET FOR 12 SOUP BOWLS 240MM-GREEN	PNC 867000 🖵			
BASKET FOR 18 DINNER PLATES 240MM- YELLOW	PNC 867002 □			
BASKET FOR 48 SMALL CUPS/24 CUPS-BLUE	PNC 867007 🖵			
<ul> <li>BASKET FOR BULK CUTLERY-BROWN</li> </ul>	PNC 867009 🖵			
<ul> <li>COVER GRID FOR SMALL/LIGHT ITEMS IN RACK</li> </ul>	PNC 867016 🖵			
• BASKET F.25 TILTED GLASSES (H120MM)-BLUE				
• BASKET F.16 VERTIC.GLASSES (H70MM)-BLUE	PNC 867023 🖵			
BASKET SEMI-PROFESSIONAL 500X500X190MM				
• BASKET F.16 TILTED GLASSES (H220MM)-BLUE	PNC 867040 □			



# Warewashing Hood Type, Manual with Drain Pump & Detergent Dispenser-80r/h

#### **Front**





ΧI

Chemicals inlet

Rinse aid connection

Side

CWI

Cold Water inlet ΧD = Detergent connection

D Drain

Electrical connection FI

EQ Equipotential screw

HWI

Hot water inlet

Air vents

WI Water inlet Top

# **Electric**

Supply voltage:

CK2555 400 V/3N ph/50 Hz Convertible to: 230V 3~: 230V 1N~ 50Hz

Default\_Installed Power: 9.9 kW Reducible Installed Power:\* 6.9 kW **Boiler Heating Elements Power:\*** 9 kW **Boiler Reducible To:\*** 6 kW Tank heating elements: 3 kW Wash pump size: 0.8 kW

#### Water:

Water supply temperature: 10-50 °C Water consumption per cycle (It): 2 **Boiler Capacity (It):** 12 Tank Capacity (It): 24 Drain line size: 20.5 mm Inlet Water supply pressure: 0.5 - 7 bar

Inlet water supply hardness

(MAX):

Incoming water line size: G 3/4"

#### **Key Information:**

N° of cycles:

**Duration cycle - High** 

productivity:\* 45/84/150 sec.

57/84/150 sec.

63

1440

1134

**Duration cycle - Thermal Label** compliant:

Racks per hour - High

80 productivity:

Racks per hour - Therma Label

compliant:

Dishes per hour - High

productivity:

Dishes per hour - Therma Label

compliant:

Wash temperature - High

productivity: 55-65 °C

Wash temperature - Thermal

Label compliant: 75 °C MIN Rinse temperature (MIN): 84 °C

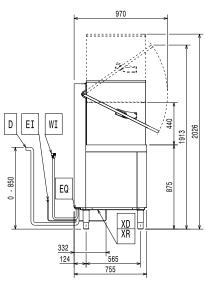
Net weight: 106 kg Shipping weight: 118 kg Shipping volume: 1.25 m<sup>3</sup>

Packaging size

(WxDxH): 746x755x1547 mm

Noise level: <68 dBA

**NOTE:** If the water supply temperature is less than 50°C, it is necessary to request higher power to maintain productivity.

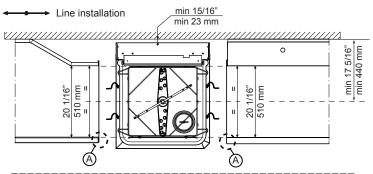


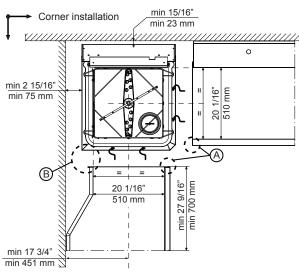
 $<sup>^\</sup>star$  According to market standard, the productivity is declared at an inlet water supply temperature of 50°C . If the water is supplied at 65°C, the power can be reduced by 3 kW without any loss in 2026 productivity.

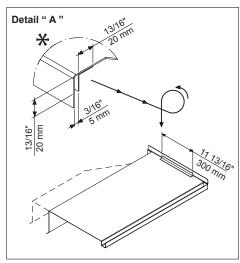


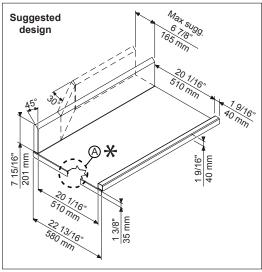


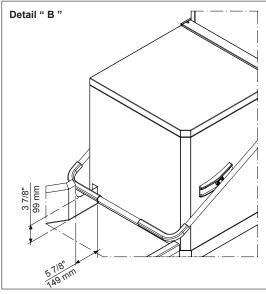
### Recommended table connection











All tables must be connected to the dishwashing units according to local regulations and industry standards which may differ from the recommendations herein suggested. Electrolux Professional is not liable for any failure in complying with local design standards.

Doc Nr: 59566BF00

